




1901 Landmeier Rd., Elk Grove Village, IL 60007 TOLL FREE: (888) 427-9120 • TEL: (847) 427-9120

http://www.sankosha-inc.com





And introducing our newest member,

Jeff Quail



















Whether you purchase a piece of our new or used equipment, you become a part of the Sankosha family.

And you get the highest standard of service plus

# Peace of Mind



# FINISHING SOLUTIONS LAUNDRY



# LP-190U-V2 DOUBLE BUCK SHIRT PRESS

# **LP-1300U**

**QUADRUPLE COLLAR & CUFF** 



### **PRODUCT SPECIFICATIONS**

**POWER:** 

220V, 3Ph, 12A

**AIR PRESSURE:** 

85 psi / 0.6 Mpa

**AIR CONSUMPTION:** 

2 cfm

**STEAM PRESSURE:** 

85-120 psi

**STEAM CONSUMPTION:** 

4 BHP

**AIR CONNECTION:** 

3/8

**STEAM CONNECTION:** 

Inlet 3/4, Outlet 1/2 x 3

**WEIGHT:** 

2700 lbs.

**DIMENSION (WxDxH):** 

2380x2270x2100 (mm) 94x90x83 (inch)

### **PRODUCT SPECIFICATIONS**

**POWER:** 

220V, 3Ph, 5.2A

**AIR PRESSURE:** 

85 psi / 0.6 Mpa

**AIR CONSUMPTION:** 

2 cfm

**STEAM PRESSURE:** 

85-120 psi

**STEAM CONSUMPTION:** 

2 BHP

**AIR CONNECTION:** 

3/8

**STEAM CONNECTION:** 

Inlet 1/2, Outlet 1/2

**WEIGHT:** 

1320 lbs.

**DIMENSION (WxDxH):** 

1385x1370x1790 (mm) 55x54x71 (inch)

# LP-5600U

HIGH SPEED SINGLE BUCK SHIRT PRESS



### **PRODUCT SPECIFICATIONS**

**POWER:** 

220V, 3Ph, 10A

**AIR PRESSURE:** 

90 psi / 0.6 Mpa

**AIR CONSUMPTION:** 

1.8 cfm

**STEAM PRESSURE:** 

85-120 psi

**STEAM CONSUMPTION:** 

3 BHP

**AIR CONNECTION:** 

3/8

**STEAM CONNECTION:** 

Inlet 3/4, Outlet 1/2 x 3

**WEIGHT:** 

1555 lbs.

**DIMENSION (WxDxH):** 

2500x1250x2030 (mm) 98x49x80 (inch)

# **LP-6000U**

HIGH SPEED SINGLE COLLAR CUFF PRESS



### **PRODUCT SPECIFICATIONS**

**POWER:** 

220V, 1Ph, 0.4A

**AIR PRESSURE:** 

90 psi / 0.6 Mpa

AIR CONSUMPTION:

1 cfm

**STEAM PRESSURE:** 

85-120 psi

**STEAM CONSUMPTION:** 

1 BHP

**AIR CONNECTION:** 

3/8

**STEAM CONNECTION:** 

Inlet 3/4, Outlet 1/2

**WEIGHT:** 

572 lbs.

**DIMENSION (WxDxH):** 

750x1050x1700 (mm) 30x41x67 (inch)



**POWER:** 

220V, 3Ph, 8A

**AIR PRESSURE:** 

73 psi / 0.5 Mpa

**AIR CONSUMPTION:** 

0.2 cfm

**STEAM PRESSURE:** 

85-120 psi

**STEAM CONSUMPTION:** 

2 BHP

**AIR CONNECTION:** 

1/4

STEAM CONNECTION:

Inlet 1/2, Outlet 1/2

WEIGHT:

463 lbs.

**DIMENSION (WxDxH):** 

2070x1120x1680 (mm) 82x44x66 (inch)



### **PRODUCT SPECIFICATIONS**

**POWER:** 

220V, 3Ph, 1.6A

**AIR PRESSURE:** 

85-120 psi

**AIR CONSUMPTION:** 

0.5 cfm

**STEAM PRESSURE:** 

85 psi / 0.6 Mpa

**STEAM CONSUMPTION:** 

1 BHP

**AIR CONNECTION:** 

3/8

**STEAM CONNECTION:** 


Inlet 1/2, Outlet 1/2

**WEIGHT:** 

775 lbs.

**DIMENSION (WxDxH):** 

1000x880x1525 (mm) 39x34x60 (inch)



**POWER:** 

110/220V, 1Ph, 0.14A

**AIR PRESSURE:** 

85-120 psi

**AIR CONSUMPTION:** 

0.5 cfm

**STEAM PRESSURE:** 

73 psi / 0.5 Mpa

**STEAM CONSUMPTION:** 

1 BHP

**AIR CONNECTION:** 

3/8

STEAM CONNECTION:

Inlet 1/2, Outlet 1/2

**WEIGHT:** 

520 lbs.

**DIMENSION (WxDxH):** 

720x996x1285 (mm) 28x39x51 (inch)



### **PRODUCT SPECIFICATIONS**

**POWER:** 

110/220V, 1Ph, 0.14A

**AIR PRESSURE:** 

85-120 psi

**AIR CONSUMPTION:** 

0.5 cfm

**STEAM PRESSURE:** 

73 psi / 0.5 Mpa

STEAM CONSUMPTION:

1 BHP

**AIR CONNECTION:** 

3/8

**STEAM CONNECTION:** 

Inlet 1/2, Outlet 1/2

**WEIGHT:** 

810 lbs.

**DIMENSION (WxDxH):** 

1220x946x1615 (mm) 48x37x64 (inch)

# **AHP-554U**

HOT HEAD LEGGER PRESS



### **PRODUCT SPECIFICATIONS**

**POWER:** 

110/220V, 1Ph, 0.14A

**AIR PRESSURE:** 

85-120 psi

**AIR CONSUMPTION:** 

0.5 cfm

**STEAM PRESSURE:** 

73 psi / 0.5 Mpa

**STEAM CONSUMPTION:** 

1 BHP

**AIR CONNECTION:** 

3/8

STEAM CONNECTION:

Inlet 1/2, Outlet 1/2

**WEIGHT:** 

850 lbs.

**DIMENSION (WxDxH):** 

1500x996x1250 (mm) 59x39x49 (inch)

# **AHP-654U**

HOT HEAD UTILITY PRESS



### **PRODUCT SPECIFICATIONS**

**POWER:** 

110/220V, 1Ph, 0.14A

**AIR PRESSURE:** 

85-120 psi

**AIR CONSUMPTION:** 

0.5 cfm

**STEAM PRESSURE:** 

73 psi / 0.5 Mpa

**STEAM CONSUMPTION:** 

1 BHP

**AIR CONNECTION:** 

3/8

**STEAM CONNECTION:** 

Inlet 1/2, Outlet 1/2

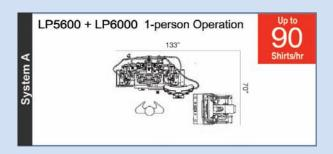
**WEIGHT:** 

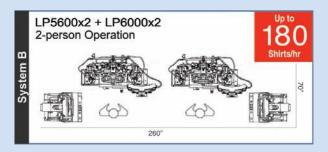
920 lbs.

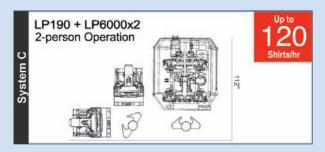
**DIMENSION (WxDxH):** 

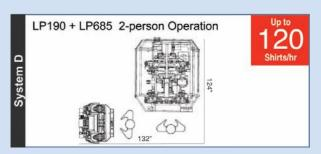
1500x996x1250 (mm) 59x39x49 (inch)

### **LAYOUT COMBINATIONS**

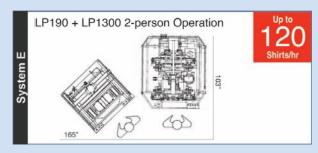


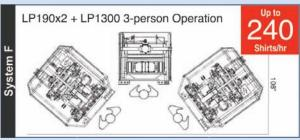


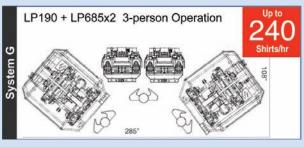


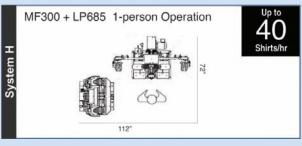


### **LAYOUT COMBINATIONS**



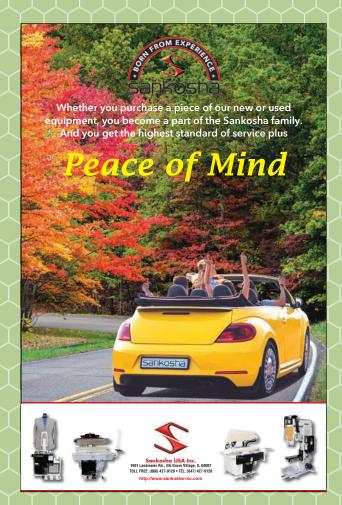













FINISHING SOLUTIONS

# **DRY CLEANING**







**POWER:** 

220V, 1Ph, 10A

**AIR PRESSURE:** 

73 psi / 0.5 MPa

**AIR CONSUMPTION:** 

0.25 cfm

**STEAM PRESSURE:** 

75-120 psi

**STEAM CONSUMPTION:** 

1 BHP

**AIR CONNECTION:** 

1/4

STEAM CONNECTION:


Inlet 1/2, Outlet 1/2

**WEIGHT:** 

365 lbs.

**DIMENSION (WxDxH):** 

1110x970x2170 (mm) 44x38x85 (inch)



### **PRODUCT SPECIFICATIONS**

**POWER:** 

220V, 1Ph, 10A

**AIR PRESSURE:** 

73 psi

**AIR CONSUMPTION:** 

0.25 cfm

**STEAM PRESSURE:** 

75-120 psi

**STEAM CONSUMPTION:** 

1 BHP

**AIR CONNECTION:** 

3/8

**STEAM CONNECTION:** 

Inlet 1/2, Outlet 1/2

**WEIGHT:** 

352 lbs.

**DIMENSION (WxDxH):** 

1110x900x2115 (mm) 44x36x83 (inch)



**POWER:** 

220V, 1Ph, 6A

**AIR PRESSURE:** 

73 psi

**AIR CONSUMPTION:** 

0.25 cfm

STEAM PRESSURE:

75-120 psi

**STEAM CONSUMPTION:** 

1 BHP

**AIR CONNECTION:** 

1/4

STEAM CONNECTION:


Inlet 1/2, Outlet 1/2

**WEIGHT:** 

225 lbs.

**DIMENSION (WxDxH):** 

740x720x2040 (mm) 29x28x80 (inch)



### **PRODUCT SPECIFICATIONS**

**POWER:** 

220V, 1Ph, 2.5A

**AIR PRESSURE:** 

85 psi / 0.6 MPa

**AIR CONSUMPTION:** 

0.25 cfm

**STEAM PRESSURE:** 

75-120 psi

**STEAM CONSUMPTION:** 

1 BHP

**AIR CONNECTION:** 

1/4

**STEAM CONNECTION:** 

Inlet 1/2, Outlet 1/2

**WEIGHT:** 

269 lbs.

**DIMENSION (WxDxH):** 

710x1280x1790 (mm) 28x50x67 (inch)



**POWER:** 

220V, 1Ph, 4A

**AIR PRESSURE:** 

85 psi / 0.6 MPa

**AIR CONSUMPTION:** 

0.5 cfm

**STEAM PRESSURE:** 

85-120 psi

**STEAM CONSUMPTION:** 

1.5 BHP

AIR CONNECTION:

3/8

**STEAM CONNECTION:** 

Inlet 1/2, Outlet 1/2

**WEIGHT:** 

1056 lbs.

**DIMENSION (WxDxH):** 

1900x1020x1490 (mm) 75x40x59 (inch)



### **PRODUCT SPECIFICATIONS**

**POWER:** 

220V, 3Ph, 5A

**AIR PRESSURE:** 

73 psi / 0.5 MPa

**AIR CONSUMPTION:** 

0.5 cfm

**STEAM PRESSURE:** 

85-120 psi

**STEAM CONSUMPTION:** 

1 BHP

**AIR CONNECTION:** 

3/8

STEAM CONNECTION:

Inlet 1/2, Outlet 1/2

**WEIGHT:** 

690 lbs.

**DIMENSION (WxDxH):** 

1895x1005x1550 (mm) 63x40x61 (inch)

# **DP-420TU-V2**

**UTILITY PRESS** 



### **PRODUCT SPECIFICATIONS**

**POWER:** 

220V, 1Ph, 5A

**AIR PRESSURE:** 

73 psi / 0.5 MPa

**AIR CONSUMPTION:** 

0.5 cfm

**STEAM PRESSURE:** 

85-120 psi

**STEAM CONSUMPTION:** 

1 BHP

**AIR CONNECTION:** 

3/8

**STEAM CONNECTION:** 

Inlet 1/2, Outlet 1/2

WEIGHT:

690 lbs.

**DIMENSION (WxDxH):** 

1895x1005x1550 (mm) 63x40x61 (inch)

# HDP-610TU

HOT HEAD LEGGER PRESS



### **PRODUCT SPECIFICATIONS**

**POWER:** 

220V, 3Ph, 5A

**AIR PRESSURE:** 

73 psi / 0.5 MPa

**AIR CONSUMPTION:** 

0.5 cfm

**STEAM PRESSURE:** 

85-120 psi

**STEAM CONSUMPTION:** 

1 BHP

**AIR CONNECTION:** 

3/8

**STEAM CONNECTION:** 

Inlet 1/2, Outlet 1/2

**WEIGHT:** 

750 lbs.

**DIMENSION (WxDxH):** 

1895x1005x1550 (mm) 63x40x61 (inch)

# **DP-610TU-V2**

**LEGGER PRESS** 



### **PRODUCT SPECIFICATIONS**

**POWER:** 

220V, 1Ph, 5A

**AIR PRESSURE:** 

73 psi / 0.5 MPa

**AIR CONSUMPTION:** 

0.5 cfm

**STEAM PRESSURE:** 

85-120 psi

**STEAM CONSUMPTION:** 

1 BHP

**AIR CONNECTION:** 

3/8

**STEAM CONNECTION:** 

Inlet 1/2, Outlet 1/2

**WEIGHT:** 

750 lbs.

**DIMENSION (WxDxH):** 

1895x1005x1550 (mm) 63x40x61 (inch)

## **ADP-218U**

DRY CLEANING MUSHROOM PRESS



### **PRODUCT SPECIFICATIONS**

**POWER:** 

220V, 3Ph, 2.8A

**AIR PRESSURE:** 

73 psi / 0.5 MPa

**AIR CONSUMPTION:** 

0.5 cfm

**STEAM PRESSURE:** 

85-120 psi

**STEAM CONSUMPTION:** 

1 BHP

**AIR CONNECTION:** 

3/8

**STEAM CONNECTION:** 


Inlet 1/2, Outlet 1/2

**WEIGHT:** 

495 lbs.

**DIMENSION (WxDxH):** 

720x996x1285 (mm) 28x39x51 (inch)



# SP-010

**SP-010U** 

TRIPLE PUFF IRONS

### **PRODUCT SPECIFICATIONS**

**POWER:** 

220V, 1Ph, 2.8A

**AIR PRESSURE:** 

85-120 psi

**AIR CONSUMPTION:** 

0.5 cfm

**STEAM PRESSURE:** 

85 psi / 0.5 MPa

**STEAM CONSUMPTION:** 

1 BHP

**AIR CONNECTION:** 

3/8

STEAM CONNECTION:

Inlet 1/2, Outlet 1/2

**WEIGHT:** 

560 lbs.

**DIMENSION (WxDxH):** 

950x925x1525 (mm) 38x37x60 (inch)

### **PRODUCT SPECIFICATIONS**

**STEAM PRESSURE:** 

75-120 psi

**STEAM CONSUMPTION:** 

1 BHP

**STEAM CONNECTION:** 

Inlet 1/2, Outlet 1/2

**WEIGHT:** 

275 lbs.

**DIMENSION (WxDxH):** 

1895x1005x1550 (mm) 57x47x28 (inch)







STEAM PRESSURE:

75-120 psi

**STEAM CONSUMPTION:** 

1 BHP

**STEAM CONNECTION:** 

Inlet 1/2, Outlet 1/2

**WEIGHT:** 

150 lbs.

**DIMENSION (WxDxH):** 

600x432x1093 (mm) 24x17x43 (inch)

### **PRODUCT SPECIFICATIONS**

S

STEAM PRESSURE:

75-120 psi

**STEAM CONSUMPTION:** 

1 BHP

**STEAM CONNECTION:** 

Inlet 1/2, Outlet 1/2

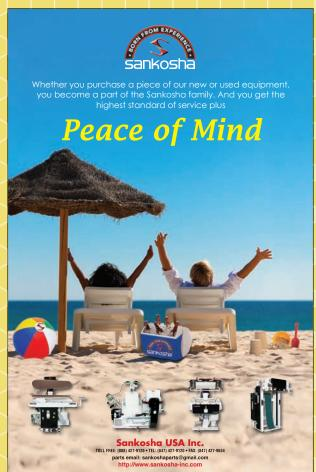
**WEIGHT:** 

150 lbs.

**DIMENSION (WxDxH):** 

600x432x1093 (mm) 24x17x43 (inch)





# BAGGERS, SPECIALTY MACHINES & ACCESSORIES





**POWER:** 

220V, 3Ph, 9A

**AIR PRESSURE:** 

85 psi / 0.6 MPa

**AIR CONSUMPTION:** 

1.7 cfm

**AIR CONNECTION:** 

1/4

**POLY WIDTH:** 

28"

FINISHING CAPACITY:

240 bundles / hr.

**WEIGHT:** 

726 lbs.

**DIMENSION (WxDxH):** 

1700x1321x2082 (mm) 67x52x82 (inch)



### **PRODUCT SPECIFICATIONS**

**POWER:** 

220V, 3Ph, 7A

**AIR PRESSURE:** 

85 psi / 0.6 MPa

**AIR CONSUMPTION:** 

1.7 cfm

**AIR CONNECTION:** 

3/8

**WEIGHT:** 

770 lbs.

**DIMENSION (WxDxH):** 

1725x1330x2270 (mm) 68x53x90 (inch)



**POWER:** 

220V, 3Ph, 8A

**AIR PRESSURE:** 

85 psi / 0.6 MPa

**AIR CONSUMPTION:** 

1.7 cfm

**AIR CONNECTION:** 


3/8

WEIGHT:

605 lbs.

**DIMENSION (WxDxH):** 

925x925x2050 (mm) 37x37x81 (inch)



### **PRODUCT SPECIFICATIONS**

**POWER:** 

1150V, 1Ph, 11A

**AIR PRESSURE:** 

72.5 psi / 0.5 MPa

AIR CONSUMPTION:


3.5 cfm

**WEIGHT:** 

420 lbs.

**DIMENSION (WxDxH):** 

2160x1080x1800 (mm) 85x43x71 (inch)



**POWER:** 

220V, 3Ph, 4.5A

**STEAM PRESSURE:** 


75-120 psi

STEAM CONSUMPTION:

1 BHP

**DIMENSION (WxDxH):** 

750x1260x1890 (mm) 30x50x75 (inch)



### **PRODUCT SPECIFICATIONS**

**POWER:** 

110V, 1Ph, 3A

**STEAM PRESSURE:** 

75-120 psi

**STEAM CONSUMPTION:** 

1.5 BHP

**STEAM CONNECTION:** 

Inlet 1/2, Outlet 1/2

**WEIGHT:** 

242 lbs.

**DIMENSION (WxDxH):** 

686x712x2311 (mm) 27x28x91 (inch)

# SD-035JS SD-056JS

SHOE DRYER 35 PAIR and 56 PAIR



### **PRODUCT SPECIFICATIONS**

**SD-035JS** 

POWER:

100V, 1Ph, 4A

WEIGHT:

258 lbs.

**DIMENSION (WxDxH):** 

965x965x1650 (mm) 38x38x65 (inch)

**SD-056JS** 

POWER:

200V, 3Ph, 5.2A

**WEIGHT:** 

302 lbs.

**DIMENSION (WxDxH):** 

965x965x1676 (mm) 38x38x68 (inch)



### **PRODUCT SPECIFICATIONS**

**POWER:** 

115V, 1Ph, 0.12A

**AIR CONSUMPTION:** 

0.3 cfm

**STEAM CONSUMPTION:** 

1 BHP

**AIR CONNECTION:** 

3/8

STEAM CONNECTION:

Inlet 1/2, Outlet 1/2

**WEIGHT:** 

165 lbs.

**DIMENSION (WxDxH):** 

1310x708x1693 (mm) 46x19x37 (inch)





**POWER:** 

200V, 3Ph, 2.5A

**STEAM PRESSURE:** 

75-120 psi

**STEAM CONSUMPTION:** 

1 BHP

STEAM CONNECTION:

Inlet 3/8, Outlet 3/8

**WEIGHT:** 

187 lbs.

**DIMENSION (WxDxH):** 

1320x540x930 (mm) 52x22x37 (inch)

# **ASP-100U**

**VACUUM SWEATER BOARD** 



### **PRODUCT SPECIFICATIONS**

**POWER:** 

200V, 3Ph, 2.5A

**STEAM PRESSURE:** 

75-120 psi

STEAM CONSUMPTION:

1 BHP

**STEAM CONNECTION:** 

Inlet 3/8, Outlet 3/8

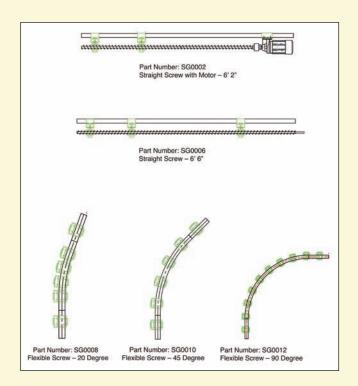
**WEIGHT:** 

264 lbs.

**DIMENSION (WxDxH):** 

1200x810x930 (mm) 47x32x37 (inch)

### **SCREW CONVEYOR PARTS**



### **PRODUCT FEATURES**

**INCREASES YOUR PROFITS & EFFICIENCY EASY TO ADD TO YOUR PRODUCTION LINE** LOADS FROM EITHER SIDE



### **COOL CURTAINS**

FOR SINGLE OR DOUBLE BUCK SHIRT PRESS



### **EASY INSTALLATION**



### **PRODUCT FEATURES**

### **AVAILABLE FOR**

LP-175U, LP-185U, LP-190U, LP-580U, LP-590U

### **ENCLOSE HEAT AND EXHAUST**

Cooler ambient temperature for higher productivity

### **ECONOMIC AND EFFICIENT**

Reduce finishing time by recycling hot air

### **REDUCE NOISE**

Creates a stress-free working environment

### **KEEP MACHINES DUST FREE**


Prolong machine's longevity, maintaining original performance

### **EASE OF SET-UP**

Designed for easy installation

### **SHIRT HOOK**





### **4 BALL HANGER**





# HEATED AND SLOTTED COLLAR CONES



### **PRODUCT FEATURES**

MOST SHIRT CUFFS ARE DOUBLE LAYERED,
BUT COLLARS ARE TRIPLE LAYERED
AND REQUIRE LONGER CURING.

OUR CONES WILL NOT BURN YOUR FINGERS, OR OXIDIZE LIKE OTHER CONES.

### **UNIQUE DESIGN**

Allows for proper collar finish on 13" to 22" collars

HANGERS SET DEEP INTO THE CONE SO YOU ALWAYS BREAK THE COLLAR ON THE CONE, NOT THE HANGER.

AVAILABLE IN BOTH SINGLE AND TRIPLE HEADS

### **SLEEVER BOARD**

WITH COVERS







### **SLEEVER EXPANDERS**





Two Soft Sleevers Included

### **PRODUCT FEATURES**

LIGHTWEIGHT AND EASIER TO USE

FITS ANY SIZE & SHAPE


**NO CREASE ON SLEEVES** 

**SOFT FINISHING** 

With air pocket retainer



### FACTORY ORIGINAL REPLACEMENT COVER AND PADS



### **FINISH QUALITY**

Our covers and pads not only fit better and last longer, but also provide the finish quality you have come to expect and demand. By using our factory originial made products, Sankosha machines are designed to press at their optimum capacity as well as providing maximum longevity.

### HANGER RACK









### **APOLLO STEAM TRAP**



**PRODUCT FEATURES** 

NO LOSS OF STEAM PRESSURE

**EASY TO INSTALL** 

**KEEP YOUR STEAM LINES GREEN** 

**APOLLO TRAP INSTALLATION** 





### **OVK STEAM TRAP**



**OVK TRAP INSTALLATION** 





### PIKAL METAL HEAD POLISH







### **UNIQUE PRODUCT**

For nearly 100 years, Pikal® Liquid has been a recognized name for polishing metal surfaces.

It is a unique product that is unlike any other because it can be applied on a cool not hot surface. This not only insures a higher quality of finish but minimizes employees getting burned or possible workers' comp issues each time.

### **ALL STEAM IRON**





**PRODUCT** FEATURES

**ULTRA-LIGHT (2.6 LBS.)** 

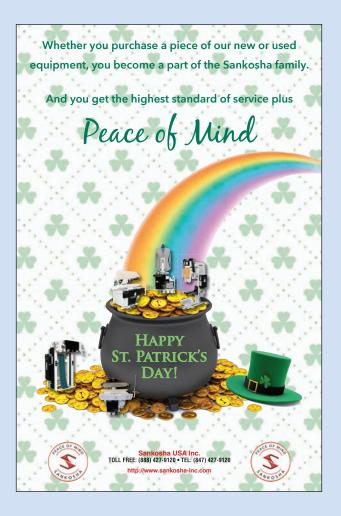
**NEW METAL STEAM VALVE BRACKET** 


**ERGONOMIC DESIGN** 

**RADIUSED BASE** 

For smoother pressing with no leave off marks

INCLUDES TWO STEAM HOSES, IRON REST AND HOSE PROTECTOR









1901 Landmeier Rd., Elk Grove Village, IL 60007 TOLL FREE: (888) 427-9120 • TEL: (847) 427-9120

http://www.sankosha-inc.com